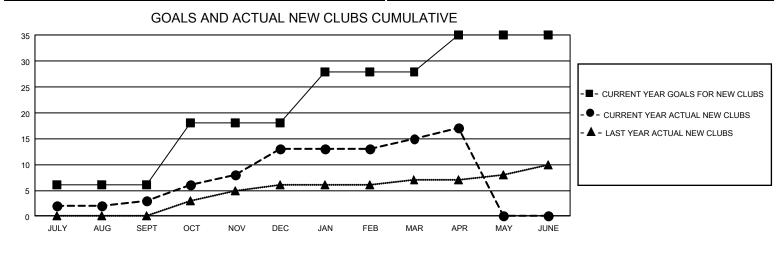


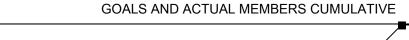
GAT MONTHLY MEMBERSHIP PROGRESS REPORT

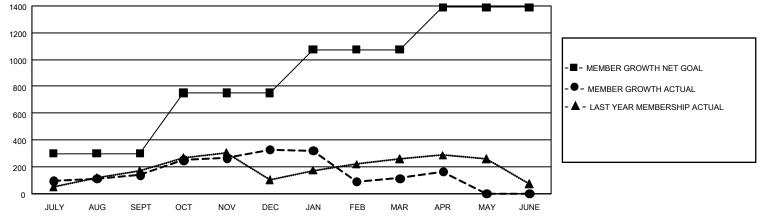
GMT Constitutional Area 8, Group E

REPORT DOES NOT INCLUDE CLUBS IN UNDISTRICTED AREAS.

Clubs				Members				
	RESULTS FOR	R 2020-2021		RESULTS FOR 2020-2021				
QUARTER	NEW CLUB GOAL	NEW CLUBS	DROPPED CLUBS	QUARTER MEME	BER GROWTH NET GOAL	MEMBER GROWTH ACTUAL	DROPPED MEMBERS ACTUAL (including transfers)	
JULY/AUG/SEPT	18	3	0	JULY/AUG/SEPT	300	344	188	
OCT/NOV/DEC	36	10	0	OCT/NOV/DEC	450	654	445	
JAN/FEB/MAR	30	2	20	JAN/FEB/MAR	325	239	398	
APR/MAY/JUNE	21	2	0	APR/MAY/JUNE	315	114	45	







DROPPED CLUBS: 20		162 CLUBS OF 263 ADDED 1 OR MORE NEW MEMBERS	GENDER DISTRIBUTION		
			MALE	3,860 (59.64%)	
			FEMALE	2,612 (40.36%)	
DROPPED MEMBERS					
DECEASED	55	CLICK HERE FOR CUMULATIVE	TOTAL FAMILY UNIT MEMBERS		1,600
CLUB CANCELLED	299	MEMBERSHIP DATA	FAMILY MEMBERS PAYING HALF DUES		
OTHER	722				
TOTAL	1,076				